

T394C

Series 2, Compact Tractor

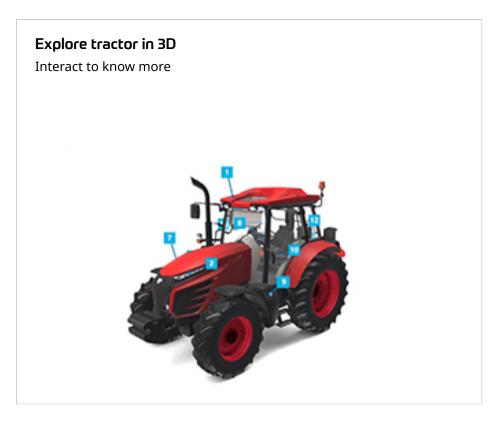
Engine power Hitch lift capacity


37.4 hp 2639 lb


Take on harder tasks in smaller spaces with the T394, designed to be compact, proven to be durable and engineered to be efficient. This tractor is a workhorse in greenhouses, orchards and more.


REQUEST QUOTE


BUILD YOUR OWN














<u>Arable Farming</u>

Snow Clearing

Construction

<u>Landscaping</u>




Promoting thriving crop in your acreage

With powerful lift capabilities in a compact body, a TYM compact tractor enables you to perform tasks within the narrow spaces between garden beds. Save time and labor to realize your vision quickly and efficiently, from tilling and leveling the land to scattering soil and seed treatment, you can grow your own orchard or raise vegetable and fruit beds within your estate. With the option of shorter variations, you can find a sub-compact tractor to support smaller greenhouse operations.

While the exterior of this tractor demonstrates a sleek and rugged design, the interior is packed with in-cabin controls and features to minimize operator effort. From sturdier cast iron linkages to an easy to operate hydrostatic controls, this tractor is engineered for productivity inside and out.

Good clearance from the ground and overhead allows drivers to take on uneven terrain easily, whether in a barn, in wooded areas under tree cover, or inside greenhouses. Equipped with high engine efficiency, impressive lift capabilities and the option of a foldable ROPS or heated cab configuration, this tractor has the capabilities to perform light-to-medium duty jobs, all year round.





*The current model is for illustrative purposes only. Available products, features, and specifications may vary depending on your region.


Powerful features to drive tractor performance

Leverage a range of features to complete a variety of jobs, quickly and effectively. Available with a foldable ROPS or heated cabin, this Series 2 tractor keeps operators comfortable to take on challenges in warm or cold weather.

High torque, water-cooled Yanmar diesel engine

-

The Japanese made Yanmar engine offers more torque with less revs compared to competitors in its class. Since it is water cooled, the engine warms up faster and stabilizes temperature more effectively while the tractor is running. The engine is also Tier 4 certified, including for noise emission standards.



Dual filter air cleaner for engine longevity

~

Cast iron components for sturdier connections

V

Easy to open hood for convenient maintenance

/

The tractor hood can be opened in one motion, providing easy access to the engine and other systems for daily checks, routine service and maintenance. The side panel can also be removed easily without the need for specialized tools.



3-point hitch with powerful lift capacity

~

Hydrostatic transmission for infinitely variable drive speed

~



Technical specifications

Not sure which tractor is right for you? Compare the specifications of each tractor model.

ENGINE

Engine manufacturer

Туре

Gross engine power

PTO power

Rated engine speed

No. of cylinders

Displacement

Air cleaner

Alternator

Fuel system



T394C

Yanmar 3TNV88-CR

Natural Aspiration

37.4 hp | 27.5 kW

30.2 hp | 22.5 kW

3000 rpm

3

100.2 cu. in.

Dual Dry

R: 12V, 50A; C: 12V, 70A

CRDI

>

| POWERTRAIN | |
|---|---------------------|
| Transmission type | Synchro-Shuttle/HST |
| No. of speeds | F12xR12 |
| Max. traveling speed | 15.0 mph |
| Brakes | Wet Disc |
| Steering | Hydrostatic |
| Clutch | Dry Single Plate |
| HYDRAULIC SYSTEM | |
| Pump type | Dual Gear Pump |
| Implement flow | 6.1 gpm |
| Steering flow | 4.4 gpm |
| Total flow | 10.5 gpm |
| Category, 3-point hitch | I |
| Hitch lift capacity | 2639 lb |
| Hitch lift capacity at 24 inches behind link ends | 1558 lb |
| Lift control type | Position |
| No. of standard remote valves | Optional (1 or 2) |
| PTO | |
| PTO type | Independent |
| PTO control | Electric/Hydro |
| PTO rear | 540 rpm |
| | ' |
| CAPACITIES | |
| Fuel tank | 9.0 gal |
| Coolant | 7.4 qt |
| Crankcase | 6 qt |
| Transmission/Hydraulics system | 8.5 gal |
| Front axle | 8.7 qt |
| DIMENSIONS & WEIGHTS | |
| Overall length with 3-point hitch | 126 in. |
| Overall width | 53.5 in. |
| Wheelbase | 66.9 in. |
| Min. ground clearance | 12.8 in. |
| Min. turn radius with brakes | 94.4 in. |
| Min. turn radius without brakes | 116 in. |
| Weight | 3417 lb |
| Height to top of cabin | 92.5 in. |
| | |

STANDARD TIRES

R1 Agricultural - Front

R1 Agricultural - Rear

R1 Agricultural - Rear

R3 Turf - Front

R3 Turf - Rear

R4 Industrial - Front

R4 Industrial - Rear

Xtra Grip 43x16.00-20 NHS TL 6PR

REQUEST BUILD YOUR OWN



TRACTORS PARTS & SUPPORT CONTACT TYM

f 💿 😾 in 🖸

Copyright © 2024 TYM Corporation. All Rights Reserved.

North America Privacy Policy Terms of Use